Your success counts



Temperature Monitor

with one high / low alarm output































Red flashing LED backlight in case of a temperature alarm.

The F-Series is your first and safest choice for field mount indicators in safe and hazardous area applications. Especially in harsh weather conditions like rain, snow, salty atmospheres and temperatures between -40°C up to +80°C (-40°F up to 176°F).

Advantages

- Robust aluminum or stainless steel 316L field enclosure (IP67 / NEMA Type4X). It is so rugged, a truck can even stand on it!
- Intrinsically Safe available ATEX, IECEx, FM and CSA approval for gas and dust applications.
- Programming can be done by your own crew, with the sensible menu-driven structure, saving cost and irritation. Know one, know them all!
- Very diverse mounting possibilities: walls, pipes, panels or directly onto outdoor sensors!

Features

- Displays actual temperature and alarm values.
- Two alarm values can be entered: low and high temperature alarm.
- Large 17mm (0.67") digits.
- Red flashing LED backlight in case of a temperature alarm.
- Selectable on-screen engineering units: °C °F K.
- Temperature input signals: PT100 2, 3 or 4 wire and
- Loop or battery powered, 8 30V DC or 115 230V AC power
- Sensor supply 8.2 / 12 / 24V DC.
- Auto backup of all settings.
- Explosion/flame proof available, according ATEX/IECEx.



Introduction

The F043 is a versatile temperature indicator with continuous temperature monitoring feature. It offers the facility to set one low temperature and one high temperature alarm value. If desired, an ignore function can be set up to allow for an incorrect temperature for a certain period of time. A wide selection of options further enhances the capabilities of this model, including Intrinsic Safety.

Display

The display has very large 26mm (1") digits which displays the temperature and measuring unit. As the F040 has been designed for field mounted applications, a smart display update function has been incorporated: related to the lower ambient temperature. the update frequency of the LCD is tuned automatically to achieve a readable display even at -40°C / -40°F.

Configuration

All configuration settings are accessed via a simple operator menu which can be password protected. Each setting is clearly indicated with an alphanumerical description, which avoids confusing abbreviations. All settings are safely stored in EEPROM memory in the event of sudden power failure.

Hazardous areas

For hazardous area applications, this model is ATEX, IECEx, FM and CSA certified as Intrinsically Safe for gas and dust applications, with an allowed ambient temperature of -40°C to +70°C (-40°F to +158°F). A flame proof Ex d enclosure with ATEX/IECEx certification is also available.



Alarm output

One alarm output is available to transmit the temperature alarm. It can be set to switched for a low, high or both alarms! The output signal can be a passive NPN, active PNP or an isolated electromechanical relay.

Backlight

The white backlight in combination with the FO43 offers a unique feature: in case of a temperature alarm, the backlight can be set to be red or flashing red. The intensity can be adjusted from the keyboard. The display is a transflective type, which means that a high contrast reading is guaranteed in full sunlight as well as during the night. This backlight option is also available Intrinsically Safe.



at a glance



to install

to program



Know one know them all!



Reliable

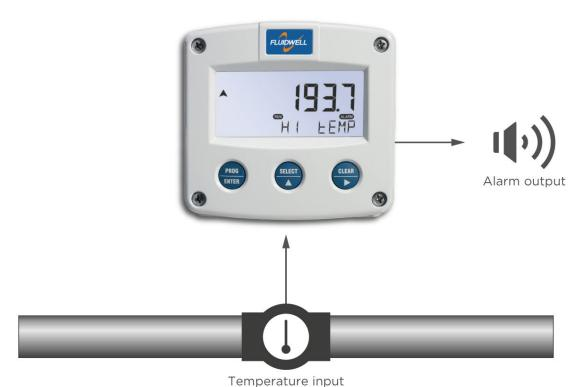


User-friendly



Overview application F043

The F-Series is your first and safest choice for field mount indicators in safe and hazardous area applications. Especially in harsh weather conditions like rain, snow, salty atmospheres and temperatures between -40°C up to +80°C (-40°F up to 176°F). For applications where continous temperature measurement and monitoring is important. Alternative basic model: F040 or more advanced F190 or the D-Series DIN panel mount indicators.



AT P BOD 20 CONTO I SOD, AND POST JAMES OF PROSTOS AND A STORE SOUND AND A SAME SOUND AND A SAME SOUND AND A S

Signal input

The FO43 accepts (0)4 - 20mA input signals from any type of temperature measurement device. Also a two, three or four wire PT100 sensor can be used.

Power requirements

Several power supply options are available to power the F043 and sensor. A battery powered version with a long life lithium battery which will last up to five years. A 4 - 20mA input loop powered version is available as well. A real sensor supply is offered with the 24V AC/DC or 115 - 230V AC power requirement options.





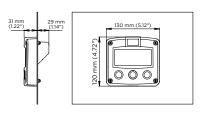


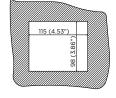
Enclosures

Various types of enclosures can be selected, all ATEX and IECEx approved. The FO43 is supplied in an GRP panel mount enclosure as standard, which can be converted to an IP67 / NEMA Type4X GRP field mount enclosure by the addition of a back case. Most popular is our robust aluminum field mount enclosure which is also available with an extended backcover with undrilled preparation for direct meter mounting at the back side. It is so rugged, even a truck can stand on it! For the most challenging environments we have a durable high grade Stainless steel 316L enclosure. All enclosures have a IP67 / NEMA Type4X rating and EU or U.S. cable gland entry threads available.

Dimensions enclosures

Aluminum & GRP panel mount enclosure

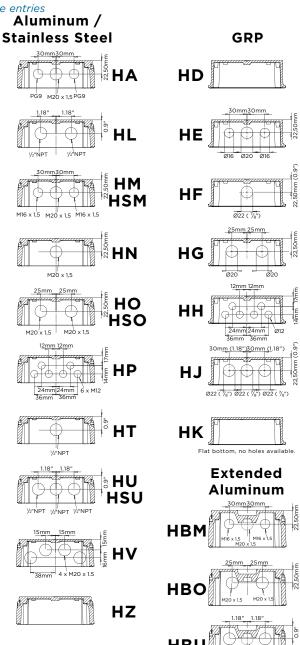




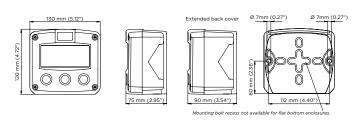
HB & HC enclosures

panel cut-out

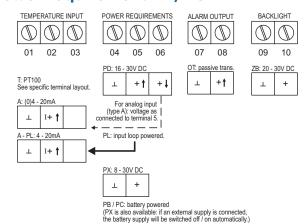
Cable entries



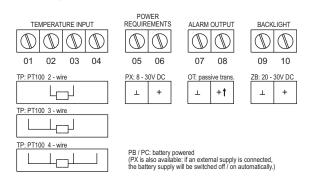
Aluminum, GRP & Stainless steel 316L field mount enclosures



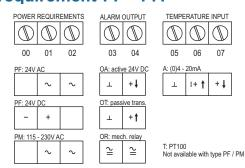
Terminal connections analog input Power requirement PB/PC - PD - PL - PX



Terminal connections PT100 input Power requirement PB/PC - PX

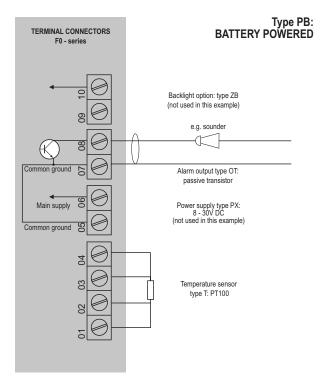


Terminal connections analog Power requirement PF - PM



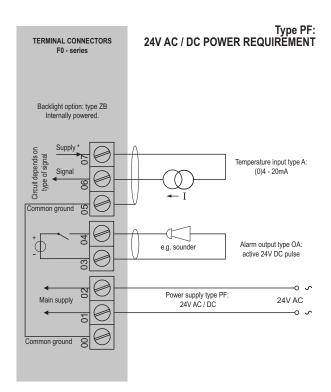


Configuration example F043-T-OT-PB-(PX)-XX-(ZB)



Sensor supply: not available.

Configuration example F043-A-OA-PD-XX-ZB

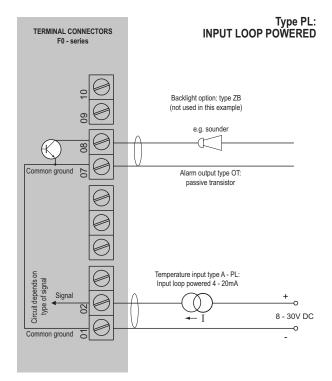


^{*} Sensor supply voltage: Terminal 7: 8.2 / 12 / 24V DC.

Please note

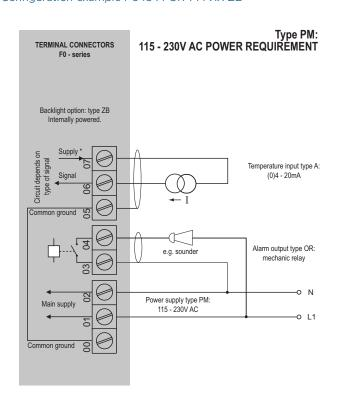
Power supply type PF is not available for temperature sensor type T - PT100.

Configuration example F043-A-OT-PL-XX-ZB



Sensor supply: sensor is externally powered.

Configuration example F043-A-OR-PM-XX-ZB



^{*} Sensor supply voltage: Terminal 7: 8.2 / 12 / 24V DC.

Please note

Power supply type PM is not available for temperature sensor type T - PT100.



Hazardous area applications

The F043-XI has been certified according to ATEX and IECEx by DEKRA and according CSA c-us and FM for use in Intrinsically Safe applications with an ambient temperature of -40°C to +70°C (-40°F to +158°F). For equipment category 1 D (EPL Da), -40°C to +50°C (-40°F to +122°F).

• The ATEX markings for gas and dust applications are:

Gas: II 1 G Ex ia IIC T4 Ga.

Dust: II 1 D Ex ia IIIC T₂₀₀ 100 °C Da.

• The IECEx markings for gas and dust applications are:

Gas: Ex ia IIC T4 Ga

Dust: Ex ia IIIC T₂₀₀ 100 °C Da.

• The CSA c-us markings are:

IS Class I/II/III, Division 1, Groups A to G T4.
Class 1 Zone O AEx ia IIC T4 Ga.
Ex ia IIC T4 Ga.

• The FM markings are:

IS, Class I, II, III, Division 1, Groups A to G T4. Class I, Zone O, AEx ia IIC T4

It is allowed to connect up to three I.S. power supplies to power the unit, sensor and backlight. Consult the certificate for the maximum input and output values of the circuits.

Note: Extended aluminum enclosures are not available with CSA c-us and FM approvals.

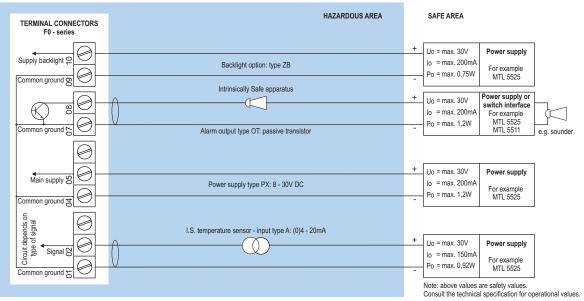
The FO43-PD-XI offers the input voltage to power an analog sensor. An ATEX/IECEx approved flame proof Ex d enclosure is available as well. Please contact your supplier for further details.

Certificate of conformity KEMA 05ATEX1168 X • IECEX KEM 08.0006X

· CSA.08.2059461



Configuration example IIA - IIB and IIC - F043-A-OT-PX-XI-ZB - Basic power requirement 8 - 30V DC

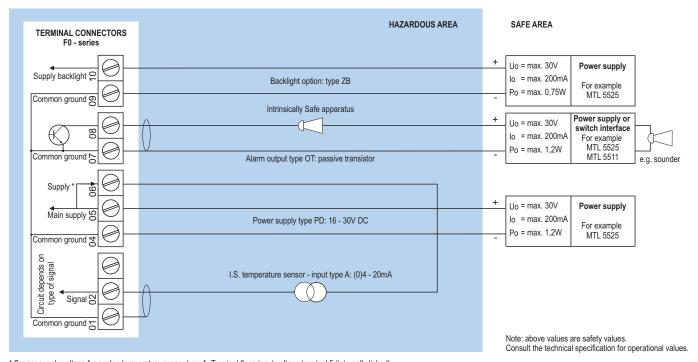


^{*} Sensor supply voltage for analog temperature sensor type A: not available in this example.

Please note: type PX may be used in combination with the battery (type PC). PX will power the unit; the battery will be disabled automatically till power is disconnected.



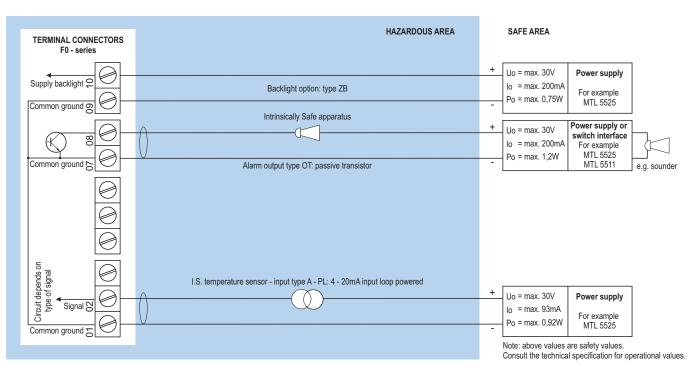
Configuration example IIA - IIB and IIC - F043-A-OT-PD-XI-ZB - Power requirement 16 - 30V DC



^{*} Sensor supply voltage for analog temperature sensor type A: Terminal 6: as input voltage terminal 5 (internally linked).

Please note: type PD may be used in combination with the battery (type PC). PD will power the unit; the battery will be disabled automatically till power is disconnected.

Configuration example IIA - IIB and IIC - F043-A-OT-PL-XI-ZB - Input loop powered



Sensor supply is not available: unit is input loop powered (type PL).

Please note: type PL may be used in combination with the battery (type PC). PL will power the unit; the battery will be disabled automatically till power is disconnected.



Display

Туре	High intensity reflective numeric and
	alphanumeric LCD, UV-resistant.
Dimensions	90 x 40mm (3.5" x 1.6").
Digits	Seven 17mm (0.67") and eleven 8mm (0.31")
	digits. Various symbols and measuring units.
Refresh rate	User definable: fast, 1sec , 3sec, 15sec, 30sec, off.
Option ZB	Transflective LCD with white LED-backlight. Red
	(flashing) backlight during alarm conditions.
	Intensitiy and alarm response selected trough
	the keyboard. Good readings in full sunlight and
	darkness. Also available Intrinsically Safe.

Ambient temperature

Safe areas	-40°C to +80°C (-40°F to +176°F).
EPL Ga / 1G	-40°C to +70°C (-40°F to +158°F).
EPL Da / 1D	-40°C to +50°C (-40°F to +122°F).
	max. dust layer thickness: 200mm.
EPL Db / 2D	-40°C to +70°C (-40°F to +158°F).
	max. dust layer thickness: 5mm.

Power requirements

. ower requir	Cilicitis
Type PB	Long life Lithium battery - life-time depends
	upon settings and configuration - up to 5 years.
	(requires PD, PL or PX)
Type PC	Intrinsically Safe long life lithium battery -
	life-time depends upon settings and
	configuration - up to 5 years.
	(requires XI and PD, PL or PX)
Type PD	16 - 30V DC. power consumption max. 1W.
Type PF	24V AC / DC ± 10%. Power consumption max. 15W.
Type PL	Input loop powered from sensor signal 4 - 20mA
	(type "A").
Type PM	115 - 230V AC ± 10%. Power consumption max. 15W.
Type PX	8 - 30V DC. Power consumption max. 0.3W.
Type ZB	20 - 30V DC ± 10%. Power consumption max. 1W.
	With type PF / PM: internally powered.
Note PB/PF/PM	Not available Intrinsically Safe.
Note PF/PM	The total consumption of the sensor, active
	output type OA and backlight type ZB may not
	exceed 400mA @ 24V DC.
Note PF/PM	PT100 is not available for type PF / PM.
Note XI	For Intrinsically Safe applications, consult the
	safety values in the certificate.

Sensor excitation

Type PB/PC/PX	Not available, just suitable for PT100 sensors.
Type PD	The sensor supply voltage will be according to
	power supply voltage (as connected to terminal 5).
Type PF / PM	8.2 / 12 / 24V DC - max. 400mA @ 24V DC.
Note PF / PM	There is no sensor supply available for PT100
	sensors.

Terminal connections

Туре	Removable plug-in terminal strip. Wire max.
	1.5mm ² and 2.5mm ² .

Data protection

Type	EEPROM backup of all settings. Data retention at
	least 10 years.
Password	Configuration settings can be password protected.

Directives & Standards

EMC	Directive 2014/30/EU, FCC 47 CFR part 15.
Low voltage	Directive 2014/35/EU
RoHS	Directive 2011/65/EU
ATEX / IECEx	Directive 2014/34/EU, IEC 600079-0,
	IEC 60079-11. IP & NEMA EN 60529 & NEMA 250
FM	FM Class No. 3600, FM Class No. 3610.
CSA	CSA 22.2 No. 157-92.
IP & NEMA	EN 60529 & NEMA 250.

Intrinsically Safe (Type XI)

ATEX	Gas: II 1 G Ex ia IIC T4 Ga.
	Dust: II 1 D Ex ia IIIC T ₂₀₀ 100 °C Da.
IECEx	Gas: Ex ia IIC T4 Ga.
	Dust: Ex ia IIIC T ₂₀₀ 100 °C Da.
CSA c-us	IS Class I/II/III, Division 1, Groups A to G T4.
	Class 1 Zone 0 AEx ia IIC T4 Ga.
FM	IS, Class I, II, III, Division 1, Groups A to G T4.
	Class I, Zone O, AEx ia IIC T4
Ambient Ta	-40°C to +70°C (-40°F to +158°F).
Note	Extended aluminum enclosures are not available
CSA c-us/FM	with CSAc-us and FM approvals.

Explosion proof (Type XF)

	(11.8" x 9.9" x 7.9") L x H x D.
Type XF	Dimensions of enclosure: 300 x 250 x 200mm
Protection	IP66
	Dust: II 2 D Ex tb IIIC T80°C.
ATEX/IECEx	Gas: II 2 G Ex db IIB+H2 T5 Gb.



Enclosure

Window	Polycarbonate window.
Sealing	Silicone.
Control keys	Three industrial micro-switch keys. UV-resistant
	silicone keypad.

Panel mount enclosures

Dimensions	130 x 120 x 60mm (5.12" x 4.72" x 2.36") - W x H x D.
Panel cut-out	115 x 98mm (4.53" x 3.86") L x H.
Type HB	Die-cast aluminum panel mount enclosure IP65 /
	NEMA Type4X.
Weight	600 gr.
Type HC	GRP panel mount enclosure IP65 / NEMA
	Type4X, UV-resistant and flame retardant.
Weight	450 gr.
Type HSB	Die-cast stainless steel 316L IP67/NEMA Type4X.
Weight	1150gr.

GRP wall / field mount enclosures

Oiti Waii /	nora mount cholosures
General	GRP wall/field mount enclosure IP67 / NEMA
	Type4X, UV-resistant and flame retardant.
Dimensions	130 x 120 x 75mm (5.12" x 4.72" x 2.95") - W x H x D.
Weight	600 gr.
Type HD	Cable entry: no holes.
Type HE	Cable entry: 2 x Ø 16mm and 1 x Ø 20mm.
Type HF	Cable entry: 1 x Ø 22mm ($\frac{7}{8}$ ").
Type HG	Cable entry: 2 x Ø 20mm.
Туре НН	Cable entry: 6 x Ø 12mm.
Type HJ	Cable entry: 3 x Ø 22mm (%").
Туре НК	Flat bottom, cable entry: no holes.

Aluminum wall / field mount enclosures

Aluminum w	all / field mount enclosures
General	Die-cast aluminum wall/field mount enclosure
	IP67 / NEMA Type4X with 2-component
	UV-resistant coating.
	Extended back cover available with undrilled
	preparation for direct meter mounting.
Dimensions	130 x 120 x 75mm (5.12" x 4.72" x 2.95") - W x H x D.
	130 x 120 x 90mm (5.12" x 4.72" x 3.54") - W x H x D.
Weight	1100 gr. / extended enclosure: 1310 gr.
Туре НА	Cable entry: 2 x PG9 and 1 x M20.
Type HL	Cable entry: 2 x ½" NPT.
Type HM/HBM	Cable entry: 2 x M16 and 1 x M20.
Type HN	Cable entry: 1 x M20.
Type HO/HBO	Cable entry: 2 x M20.
Type HP	Cable entry: 6 x M12.
Type HT	Cable entry: 1 x ½" NPT.
Type HU/HBU	Cable entry: 3 x ½" NPT.
Type HV	Cable entry: 4 x M20.
Type HZ	Cable entry: no holes.
Note	Extended aluminum enclosures are not available
CSA c-us/FM	with CSAc-us and FM approvals.

Stainless steel 316L wall / field mount enclosures

	or order mann, moral mount officious
General	Die-cast stainless steel 316L wall / field mount
	enclosure with flat bottom. IP67 / NEMA
	Type4X.
Dimensions	130 x 120 x 75mm (5.12" x 4.72" x 2.95") - W x H x D.
Weight	2700 gr.
Type HSM	Cable entry: 2 x M16 + 1 x M20.
Type HSO	Cable entry: 2 x M20.
Type HSU	Cable entry: 3 x ½"NPT.

Signal inputs - Temperature

Signal Inputs	remperature
Accuracy	Resolution: 16 bit. Error < 0.01 mA / ± 0.05 % FS.
	Low level cut-off programmable.
Туре А	(0)4 - 20mA. Analog input signal can be scaled
	to any desired range within 0 - 20mA.
Type U	0 - 10V DC. Contact factory.
Span	0.0010 - 999,999 with variable decimal position.
Offset	-999,999 / +999,999 units.
Voltage drop	Type A: max. 1V DC @ 20mA.
Voltage drop	Type A - PL (loop powered): max. 2.6V DC @
	20mA.
Update time	Four times per second.
Туре Т	2, 3 or 4 wire PT100 (requires PB, PC or PX).
Update time	Once per second.
Range	-100°C to +200°C (-148°F to 392°F).
	Accuracy 0.1°C (0.2°F).
Option ZV	Range: -200°C to +800°C (-328°F to 1832°F).
	Accuracy 0.5°C (0.9°F).
Note A	For signal type A: external power to sensor is
	required; e.g. type PD.

Signal output - Digital output

	<u> </u>
Function	User defined: low, high or both alarms output.
Type OA	One active 24V DC transistor output (PNP);
	load max. 400mA (requires PF or PM).
Type OR	One electro-mechanical relay output - isolated;
	max. switch power 230V AC (N.O.) - 0.5A
	(requires PF or PM).
Type OT	One passive transistor output (NPN) - not
	isolated. Max. 50V DC - 300mA per output.

Operator functions

Displayed info	Actual temperature.
	Measuring unit.
	High alarm value.
	 Alarm values can be set (or only displayed).

Temperature

Digits	6 digits.
Units	°C, °F or K.
Decimals	0 - 1 - 2 or 3.
Note	Type T: 1 decimal.
	Type: 3 decimals.

Alarm values

Digits	7 digits.
Units	According to selection for flow rate.
Decimals	According to selection for flow rate.
Time units	According to selection for flow rate.
Type of alarm	Low and high flow rate alarm. Includes alarm
	delay time and configurable alarm output.



		Description
Model	F043	Temperature monitor with one high / low alarm output.
Innut	Α	(0)4 - 20mA input.
Input	Т	PT100 input - requires PX.
	НВ	Aluminum panel mount enclosure.
	нс	GRP panel mount enclosure.
	HSB	Stainless steel 316L panel mount enclosure.
	HD	GRP field mount - Cable entry: no holes.
	HE	GRP field mount - Cable entry: 2 x Ø 16mm & 1 x Ø 20mm.
	HF	GRP field mount - Cable entry: 1 x Ø 22mm (%").
	HG	GRP field mount - Cable entry: 2 x Ø 20mm.
	HH	GRP field mount - Cable entry: 6 x Ø 12mm.
	HJ	GRP field mount - Cable entry: $3 \times \emptyset 22mm$ ($\frac{7}{8}$ ").
	HK	GRP field mount, flat bottom - Cable entry: no holes.
	НА	Aluminum field mount - Cable entry: 2 x PG9 + 1 x M20.
se	HL	Aluminum field mount - Cable entry: 2 x ½"NPT.
Enclosures	НМ	Aluminum field mount - Cable entry: 2 x M16 + 1 x M20.
incle	HN	Aluminum field mount - Cable entry: 1 x M20.
Ш	НО	Aluminum field mount - Cable entry: 2 x M20.
	HP	Aluminum field mount - Cable entry: 6 x M12.
	HT	Aluminum field mount - Cable entry: 1 x ½"NPT.
	HU	Aluminum field mount - Cable entry: 3 x ½"NPT.
	HV	Aluminum field mount - Cable entry: 4 x M20.
	HZ	Aluminum field mount - Cable entry: no holes.
	HBM	Extended Alu. field/meter mount - Cable entry: 2 x M16 + 1 x M20 (not with CSAc-us / FM approvals).
	HBO	Extended Alu. field/meter mount - Cable entry: 2 x M20 (not with CSAc-us / FM approvals).
-	HBU	Extended Alu. field/meter mount - Cable entry: 3 x ½"NPT (not with CSAc-us / FM approvals).
	HSM	Stainless steel 316L field mount - Cable entry: 2 x M16 + 1 x M20.
	HSO	Stainless steel 316L field mount - Cable entry: 2 x M20.
	HSU	Stainless steel 316L field mount - Cable entry: 3 x ¹ / ₂ "NPT.
ital	OA	One active transistor output - requires XX and PF or PM.
Digit	OR	One mechnical relay output - requires XX and PF or PM.
	OT	One passive transistor output.
	PD	16 - 30 V DC + sensor supply.
Power	PF	24V AC/DC + sensor supply - requires XX.
Po	PL PM	Input loop powered from sensor signal type "A". 115 - 230V AC + sensor supply - requires XX.
	PX	Basic power supply 8 - 30V DC.
	PB	Additional lithium battery powered (opt.) - requires XX and PD, PL or PX.
Battery	PC	Additional lithium battery powered (opt.) - Intrins. safe - requires XI and PD, PL or PX.
Hazar- dous	XI	Intrinsically safe, according ATEX, IECEx, CSA c-us and FM.
	XF	Ex d enclosure - 3 keys according ATEX and IECEx.
Ha	XX	Safe area only, according CE / UKCA.
S	ZB	Backlight.
Options	ZV	PRTD-range -200°C / +800°C.
Opt	ZX	No options.
		ext contains the standard configuration: E043-A-HC-OT-DY-YY-7Y

The **bold** marked text contains the standard configuration: F043-A-HC-OT-PX-XX-ZX.