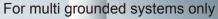
CLAMP ON EARTH TESTER FT6380-50


Easy pole earth resistance measurement with super slim jaw











Get Things Done with Super Slim Jaws

Easy clamping!

Open jaws easily with just two fingers.



Quick Start!

No wait time after powering on. Start measuring instantly without zerocalibration.

LCD with beautiful back light

With the bright back light, you can easily read the measurement value even in dark locations.

Alarm Function

Set the alarm to audibly and visually notify yourself that the resistance or current value exceeds the threshold.



Clamp at the narrowest point!

The dramatically slim 0.79 inch (20mm) jaws let you finish your job easily and efficiently.

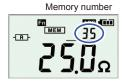


High Accuracy and Repeatability

Well-designed magnetic shields eliminate the leakage flux between the two cores that often affect measurement accuracy.

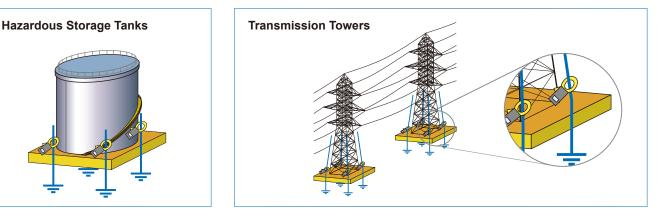
Large storage capacity (up to 2,000 data)

You can store up to 2,000 measurement values in the field and recall them in your office later.



Applications

Multiple grounding can be easily checked with the clamps.



Wireless transmission of measurements to smartphones and tablets





Transport to GENNECT Cross

GENNECT Cross, a free app designed specifically for use with Hioki measuring instruments, lets you check and manage measurement results and create reports. Data can be smoothly managed in the field by linking with photos, maps and drawings taken at the measurement site.



Transport to the Excel[®] file (It will be supported by the 2021 upgrade.)

Open an Excel[®] file and select a cell. The measured value being held on the instrument's display will be transferred to the computer and entered into the selected cell.

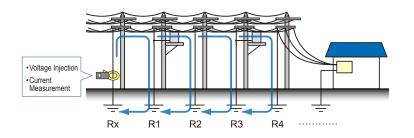




Measurement Principle

Can measure Multi-Grounded systems.

Clamp on the earth cable. The instrument has two cores for voltage injection and current measurement.



- 1. The voltage transducer injects a defined voltage into the multi-grounded system.
- 2. From the defined voltage and measured current, the total circuit loop resistance is calculated in the following equation.

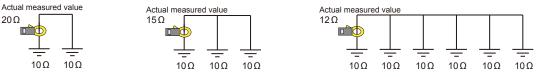
$$Rx + \frac{1}{\frac{1}{R_1} + \frac{1}{R_2} + \frac{1}{R_3} + \frac{1}{R_4}} = \frac{V}{I}$$

In a typical multi-grounded system, the parallel resistance value is small enough to be ignored and the equation as referred on the left can be simulated as follows.

 $Rx = \frac{V}{I}$

Measurement Examples

In multi-grounded system, the larger the number of grounding poles, the more accurate the measured value. Where the number of grounding poles are few, if just only one carries a very small resistance (e.g., 1Ω), the measured value will be close to the true value. On the other hand, poles with large resistances (e.g., 100Ω) will result in greater measurement uncertainties.



General specifications Product warranty period: 3 years. (Accuracy guarantee period 1 year)

eneral specifications Product warranty period 3 years, (Accuracy guarantee period 1 year)		
Display	LCD, Max. 2,000 count Display refresh rate: Approx. 2 times/sec.	
Range switching	Auto-range	
Maximum measurable conductor diameter	φ32 mm	
Power supply	LR6 alkaline battery × 2	
Continuous operating time	Approx. 40 hours (25 Ω measurement, backlight off, without Z3210 installed) Approx. 35 hours (25 Ω measurement, backlight off, with Z3210 installed and using wireless communications)	
Auto-power-save	Instrument automatically turns off approx. 5 min. after last key operation.	
Operating temperature and humidity range	-10°C (14°F) to 50°C (122°F), 80% RH or less (non-condensation)	
Storage temperature and humidity range	-20°C (-4°F) to 60°C (140°F), 80% RH or less (non-condensation, except for the battery)	
Dust-proof and waterproof	IP40 (EN60529) With Jaws Closed	
Maximum rated terminal-to-ground voltage	600 VAC measurement category IV (anticipated transient overvoltage 8000 V)	
Maximum input current (Current measurement)	100 A AC continuous, 200 A AC for 2 minutes (50 Hz/60 Hz)	
Effects of conductor position (Current measurement)	Within ±0.5% rdg (using the center of the sensor as the reference, in all positions)	
Effect of external magnetic field (Current measurement)	10 mA or less in an external magnetic field of 400 A/m at 50 Hz/60 Hz AC	
Standards	Safety: EN61010, EN61557-1/-5/-13 EMC: EN61326	
Dimensions	Approx. 73W × 218H × 43D mm (2.87"W × 8.58"H× 1.69"D)	
Mass	Approx. 620 g (except for the battery)	
Accessories	Carrying case, Resistance check loop (1 Ω ±2%, 25 Ω ±1%), Strap, LR6 alkaline battery × 2, Instruction manual	
Option	Z3210 WIRELESS ADAPTER	

Current mode Accuracy guarantee temperature and humidity range: 23°C±5°C (73°F±9°F), 80% RH or less (no condensation)

			A	ccuracy
Range	Accuracy Range	Resolution	45Hz≤f≤66Hz	30Hz≤f<45Hz, 66Hz <f≤400hz< td=""></f≤400hz<>
			Specified by filter ON/OFF.	Only filter off is specified.
20.00 mA	1.00 mA to 20.00 mA	0.01 mA	±2.0% rdg ±0.05 mA	±2.5% rdg ±0.05 mA
200.0 mA	18.0 mA to 200.0 mA	0.1 mA	±2.0% rdg ±0.5 mA	±2.5% rdg ±0.5 mA
2.000A	0.180A to 2.000A	0.001A	±2.0% rdg ±0.005A	±2.5% rdg ±0.005A
20.00A	1.80A to 20.00A	0.01A	±2.0% rdg ±0.05A	±2.5% rdg ±0.05A
60.0A	18.0A to 60.0A	0.1A	±2.0% rdg ±0.5A	±2.5% rdg±0.5A
Current measure	Current measurement filter function Cutoff frequency 180 Hz±30 Hz (-3dB)		Zero suppress	ion 0.05 mA less than

Current measurement filter function Cutoff frequency 180 Hz±30 Hz (-3dB)

Alarm function (Beeps when measured value is less than or greater than threshold.)

Accuracy guarantee temperature and humidity range: $23^{\circ}C\pm 5^{\circ}C$ ($73^{\circ}F\pm 9^{\circ}F$), 80% RH or less (no condensation)

Range	Accuracy Range	Resolution	Accuracy
			,
0.20 Ω	0.02 Ω to 0.20 Ω	0.01Ω	$\pm 1.5\%$ rdg $\pm 0.02 \Omega$
2.00 Ω	0.18Ω to 2.00Ω	0.01Ω	$\pm 1.5\%$ rdg $\pm 0.02\Omega$
20.00 Ω	1.80 Ω to 20.00 Ω	0.01Ω	$\pm 1.5\%$ rdg $\pm 0.05\Omega$
50.0 Ω	18.0 Ω to 50.0 Ω	0.1Ω	$\pm 1.5\%$ rdg $\pm 0.1\Omega$
100.0Ω	50.0Ω to 100.0Ω	0.1Ω	$\pm 1.5\%$ rdg $\pm 0.5\Omega$
200.0Ω	100.0Ω to 200.0Ω	0.2Ω	$\pm 3.0\%$ rdg $\pm 1.0 \Omega$
400 Ω	180 Ω to 400 Ω	1Ω	$\pm 5\%$ rdg $\pm 5\Omega$
600 Ω	400Ω to 600Ω	2Ω	$\pm 10\%$ rdg $\pm 10\Omega$
1200 Ω	600Ω to 1200Ω	10 Ω	±20% rdg
1600 Ω	1200 Ω to 1600 Ω	20 Ω	±35% rdg
Measuremer	t frequency Approx. 2,400 Hz	Zero su	ppression 0.02Ω less than

Model name

Model name	Model No. (Order Code)
CLAMP ON EARTH TESTER	FT6380-50
CLAMP ON EARTH TESTER/ WIRELESS ADAPTER	FT6380-90

Option		
Model name	Model No. (Order Code)	
WIRELESS ADAPTER	Z3210	

Separate HI/LO settings for resistance measurement and current measurement Alarm HI/LO Resistance measurement: HI/LO Current measurement: HI/LO Resistance measurement: 0.02Ω to 1600Ω Initial value 25.0Ω Alarm threshold setting range Current measurement: 0.05 mA to 200.0 mA, 0.201 A to 60.0A Initial value: 1.00 mA

Package Contents Strap Resistance check loop LR6 alkaline battery × 2 CLAMP ON Instruction manual Carrying case EARTH TESTER FT6380-50 (Handle, excluding protruding parts)

260W × 250.6H × 119.5D mm

*The Bluetooth® word mark and logos are registered trademarks owned by Bluetooth SIG, Inc. and any use of such marks by HIOKI E.E. CORPORATION is under license. Note: Company names and product names appearing in this brochure are trademarks or registered trademarks of various companies.



DISTRIBUTED BY

HIOKI E.E. CORPORATION

HEADQUARTERS

81 Koizumi. Ueda, Nagano 386-1192 Japan https://www.hioki.com/



regional contact information